UL 1741 CRD Multimode

Tony Anchante, Sr. Engineering Technician

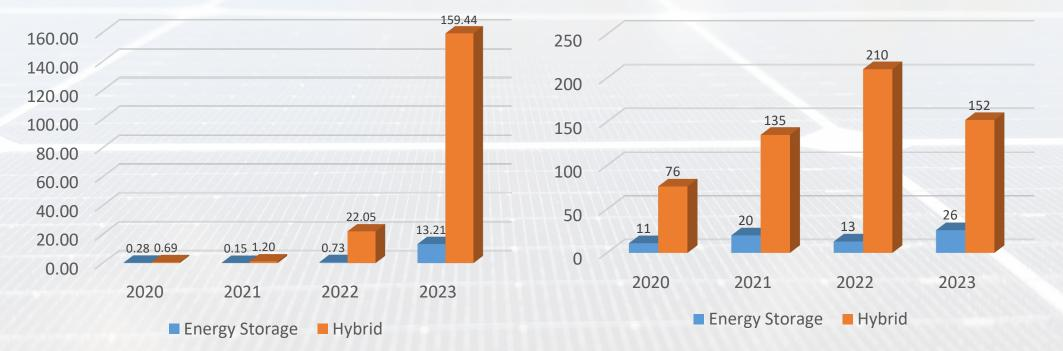
Central Hudson

People. Power. Possibilities. Central Hudson A FORTIS COMPANY

ESS Interconnections

ESS & Hybrid Applications - MW

ESS & Hybrid Applications - Quantity





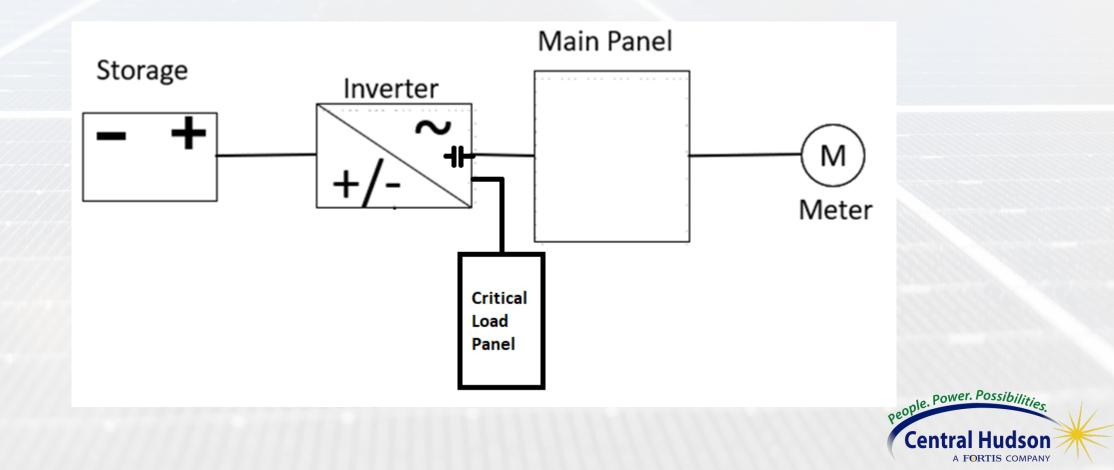
Inverter Types

- Stand Alone
 - Grid forming
 - Generate power while not connected to the grid
- Utility Interactive
 - Grid following
 - Generate power while connected in parallel to the grid
 - Interconnection application required
- Multimode
 - Switches from grid forming to grid following
 - Used with ESS



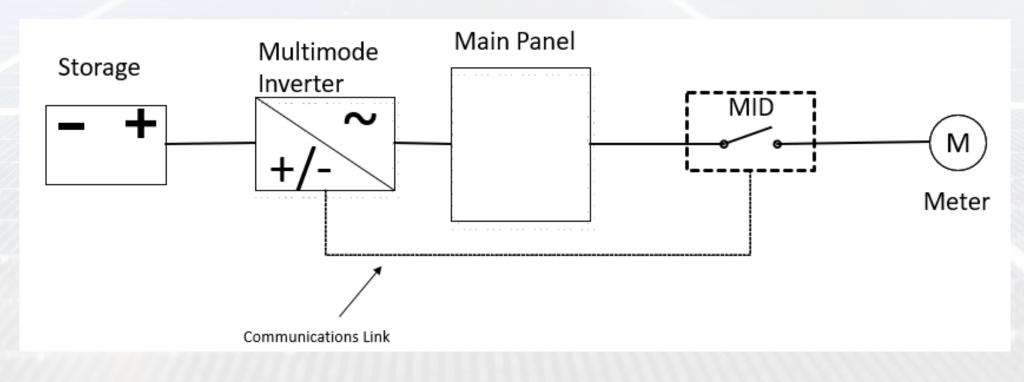
DC Coupled ESS

- Isolating switch located within the inverter
- Inverter contains output for critical loads



AC Coupled ESS

- External isolating switch or Microgrid Interconnection Device
- Whole or partial home backup





What is CRD Multimode?

- CRD stands for Certification Requirements Decision
- The standard that will test multimode inverters and their corresponding Microgrid Interconnection Devices to confirm proper operation (i.e. isolating from and reconnecting to the grid)

When is CRD Multimode applicable?

Applicable to any ESS with a multimode inverter and MID



CRD Multimode Implementation

• NY Joint Utilities (JU) presented at January 2024 ITWG meeting

- Submitted Presentation: <u>2024-01-17-ju-presentation_ul-1741-crd-for-multimode-jan-itwg-meeting.pptx</u> (live.com)
- Submitted Memo: <u>2024-01-16-ju-ul-crd-for-multimode-memo final.docx (live.com)</u>
- $\,\circ\,$ NY JU received support and feedback from UL
- Industry responded to JU at February 2024 ITWG

• Next steps:

- \odot Develop CRD Multimode implementation timeline
- \odot Receive feedback from Inverter Manufacturers on progress towards compliance
- Develop interim requirements before equipment comes to market with CRD Multimode certification





